

# smartbloc®



... simply to lock!



When the tryings ...



... leads to finding!



Without disturbing locking button



\* Up to 120 kg locking force on the outside of the door

5mm

Slim 5 mm rosettes



Return by two compression springs made of high quality spring steel



Mounting on the drilled door in just 30 seconds



Certified according to DIN EN 1906 category of use **3** Classification: 3 | 7 | - | 0 | 4 | 0 | B

<sup>\*</sup> smartbloc® products are regularly tested by certified test institutes. Among others, also the category locking force on the outside handle. This ensures that smartbloc® products lock reliably in public buildings even when force is used. In this test, the weight presses on the outside handle center from above. smartbloc® products achieve approx. 10 times the value of commercially available handle sets with locking mechanism. These are between 10 and 28 kg. All official test reports and results are available.

# ... simply to lock!



Emergency release outside



Certified according to DIN EN 1906 category of use 3 Classification: 3 | 7 | - | 0 | 4 | 0 | B

### smartbloc Hero



### ... for every interior door!

#### smartbloc® hidden Hero

For all interior doors such as bedrooms, study rooms, home offices, youth rooms, ... The door handle for every interior door. It only reveals its function and locking force when it is locked, elegantly reduced to the essentials. A real hidden hero!

### No annoying sliding knob and without a key rosette!

smartbloc® products do not need electricity.

### smartbloc® wc



### ... for every bathroom and toilet door!

#### smartbloc® WC

The door handle for all bathroom and toilet doors immediately demonstrates its intuitive locking function in the bathroom or toilet. It locks simply, securely and powerfully, offering the desired privacy in the bathroom and WC, absolute security.

# No annoying sliding knob and no key rosette! smartbloc® products do not need electricity.

# smartbloc<sup>®</sup>entry



### ... for house and apartment entrance doors!

#### smartbloc® entry

A smart solution for all house and apartment entrance doors (lock opening angle up to max. 26 degrees). Offers simple and powerful daytime locking in the door handle! Never again locking out, because smartbloc® entry has a fixed and rotating knob on the outside in one! knob in one!

#### No annoying sliding knob!

smartbloc® products do not need electricity.

### smartbloc<sup>®</sup>USA Knob/knob





### ... the USA-style knob/knob solution for every door.

#### smartbloc® Knob/knob

For all interior doors such as bedroom, study, home office, youth room, ... A knob/knob solution for the entire living area: for WC/bathroom, for interior doors and entrance doors! Elegant knobs with an extremely slim look and a secure, simple and powerful locking function.

### No annoying sliding knob and without a key rosette!

smartbloc® products do not need electricity.

# Overview of the shapes



Certified according to **DIN EN 1906 category of use 3** 



Certified according to **DIN EN 1906 category of use 3** 

### Overview knobs



Knob/knob Black satin Page 36/37



Knob/knob Black satin Page 38/39



Knob/knob PVD Titan satin Page 40/41



Knob/knob PVD Titan satin Page 42/43




Knob/knob Stainless steel Page 44/45



Knob/knob Stainless steel Page 46/47



Shape 1106 on round rosette




smartbloc®*Hero* 


SMB-RBS11064-R SMB-RBS11064-L smartbloc® *wc* 

SMB-RBS11063-R SMB-RBS11063-L smartbloc<sup>®</sup>entry

SMB-RBS110654-R **PZ** SMB-RBS110654-L **PZ** incl. profile cylinder rosette



Shape 1106 on square rosette



smartbloc®*Hero* 

SMB-QBS11064-R SMB-QBS11064-L

smartbloc® wc

SMB-QBS11063-R SMB-QBS11063-L

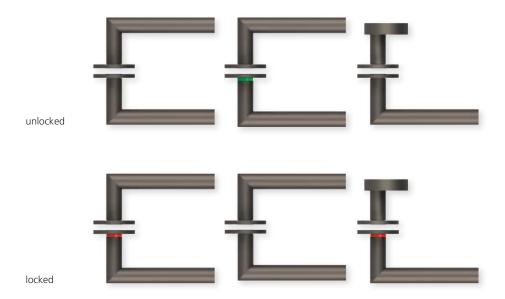
smartbloc<sup>®</sup>entry

SMB-QBS110654-R **PZ** SMB-QBS110654-L **PZ** incl. profile cylinder rosette PU

20 20



Shape 1106 on round rosette




smartbloc®*Hero* 

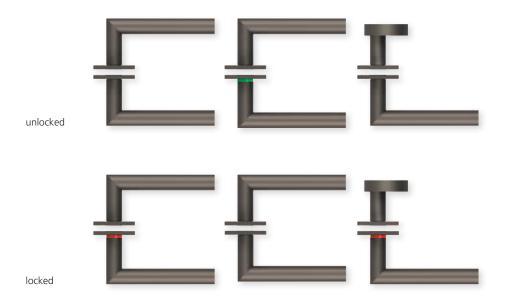
SMB-RTT11064-R SMB-RTT11064-L smartbloc® *wc* 

SMB-RTT11063-R SMB-RTT11063-L smartbloc<sup>®</sup>entry

SMB-RTT110654-R **PZ** SMB-RTT110654-L **PZ** incl. profile cylinder rosette



Shape 1106 on square rosette



smartbloc®*Hero* 

SMB-QTT11064-R SMB-QTT11064-L smartbloc® **wc** 

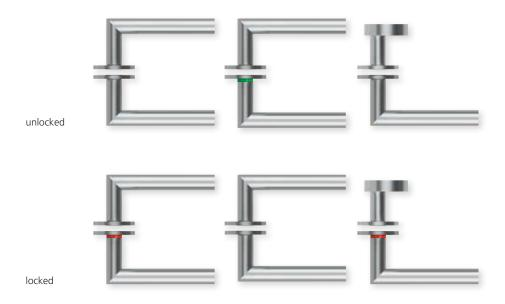
SMB-QTT11063-R SMB-QTT11063-L smartbloc<sup>®</sup>entry

SMB-QTT110654-R **PZ** SMB-QTT110654-L **PZ** incl. profile cylinder rosette **PU** 20

20 20




Shape 1106 on round rosette

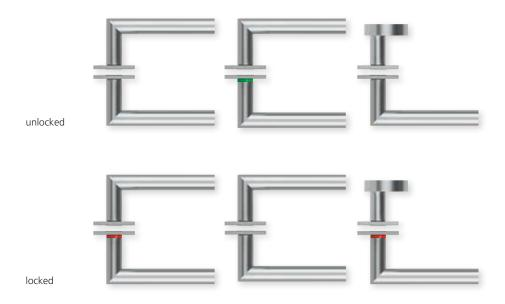


Smartbloc Hero Smartbloc WC Smartbloc entry

DIN R SMB-RM11064-R SMB-RM11063-R SMB-RM110654-R PZ 20
DIN L SMB-RM11064-L SMB-RM11063-L SMB-RM110654-L PZ 20
incl. profile cylinder rosette



Shape 1106 on square rosette




Smartbloc Hero Smartbloc WC Smartbloc entry

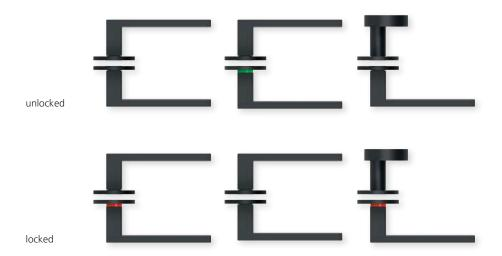
DIN R SMB-QM11064-R SMB-QM11063-R SMB-QM110654-R PZ 20

DIN L SMB-QM11064-L SMB-QM11063-L SMB-QM110654-L PZ 20

incl. profile cylinder rosette



Shape 1040 on round rosette



smartbloc®*Hero* 

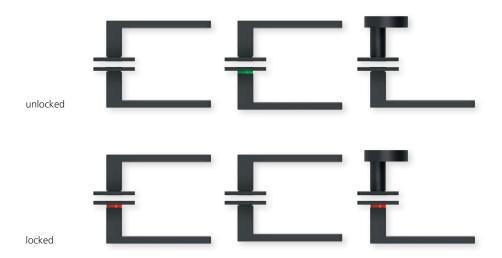
SMB-RBS10404-R SMB-RBS10404-L smartbloc® wc

SMB-RBS10403-R SMB-RBS10403-L smartbloc<sup>®</sup>entry

SMB-RBS104054-R **PZ** SMB-RBS104054-L **PZ** incl. profile cylinder rosette



Shape 1040 on square rosette



smartbloc®*Hero* 

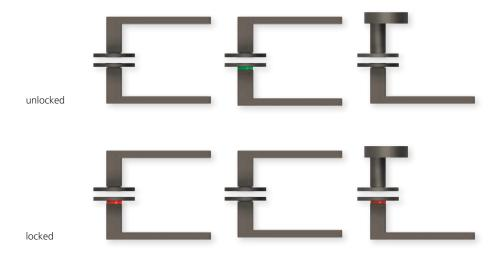
SMB-QBS10404-R SMB-QBS10404-L smartbloc® **wc** 

SMB-QBS10403-R SMB-QBS10403-L smartbloc<sup>®</sup>entry

SMB-QBS104054-R **PZ** SMB-QBS104054-L **PZ** incl. profile cylinder rosette



Shape 1040 on round rosette



smartbloc®*Hero* 

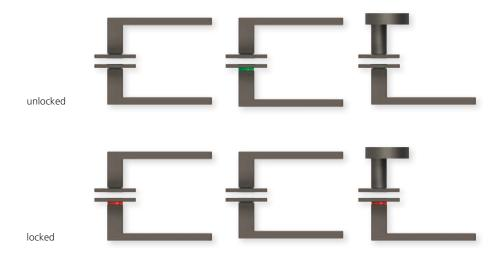
SMB-RTT10404-R SMB-RTT10404-L smartbloc® **wc** 

SMB-RTT10403-R SMB-RTT10403-L smartbloc<sup>®</sup>entry

SMB-RTT104054-R **PZ** SMB-RTT104054-L **PZ** incl. profile cylinder rosette



Shape 1040 on square rosette



smartbloc® Hero

SMB-QTT10404-R SMB-QTT10404-L

smartbloc® wc

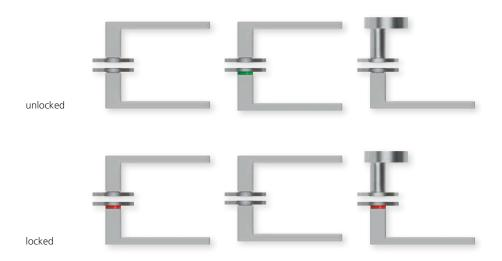
SMB-QTT10403-R SMB-QTT10403-L

smartbloc<sup>®</sup>entry

SMB-QTT104054-R **PZ** SMB-QTT104054-L **PZ** incl. profile cylinder rosette PU 20



Shape 1040 on round rosette




Smartbloc® Smartbloc® Smartbloc® Smartbloc® PU


DIN R SMB-RM10404-R SMB-RM10403-R SMB-RM104054-R PZ 20

DIN L SMB-RM10404-L SMB-RM10403-L SMB-RM104054-L PZ 20

incl. profile cylinder rosette



Shape 1040 on square rosette



Smartbloc Hero Smartbloc WC Smartbloc entry

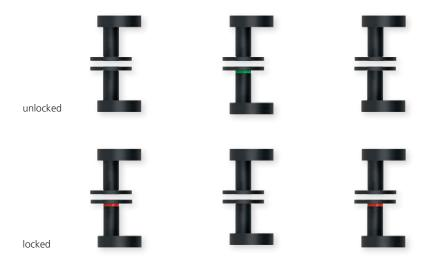
DIN R SMB-QM10404-R SMB-QM10403-R SMB-QM104054-R PZ 20

DIN L SMB-QM10404-L SMB-QM10403-L SMB-QM104054-L PZ 20

incl. profile cylinder rosette



Knob/knob on round rosette



Smartbloc Hero Smartbloc WC Smartbloc entry


DIN R SMB-RBS16544-R SMB-RBS16543-R SMB-RBS165454-R PZ 20

DIN L SMB-RBS16544-L SMB-RBS16543-L SMB-RBS165454-L PZ 20

incl. profile cylinder rosette



Knob/knob on square rosette



Smartbloc<sup>®</sup>Hero Smartbloc<sup>®</sup>WC Smartbloc<sup>®</sup>entry € PU

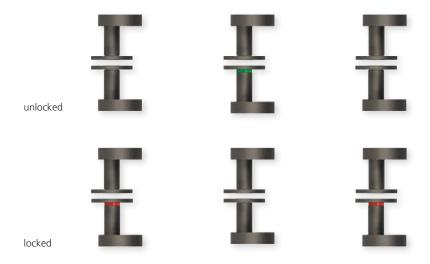
DIN R SMB-QBS16544-R SMB-QBS16543-R SMB-QBS165454-R PZ 99,90 20

DIN L SMB-QBS16544-L SMB-QBS16543-L SMB-QBS165454-L PZ 99,90 20

incl. profile cylinder rosette



Knob/knob on round rosette



Smartbloc Hero Smartbloc WC Smartbloc entry

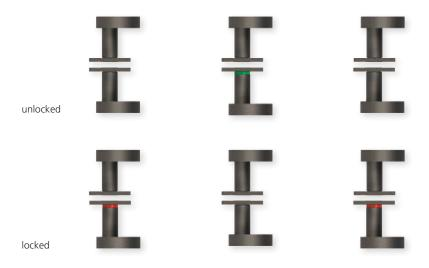
DIN R SMB-RTT16544-R SMB-RTT16543-R SMB-RTT165454-R PZ 20

DIN L SMB-RTT16544-L SMB-RTT16543-L SMB-RTT165454-L PZ 20

incl. profile cylinder rosette



Knob/knob on square rosette



Smartbloc® Smartbloc® Smartbloc® Smartbloc® PU

DIN R SMB-QTT16544-R SMB-QTT16543-R SMB-QTT165454-R PZ 20

DIN L SMB-QTT16544-L SMB-QTT165454-L PZ 20

incl. profile cylinder rosette



Knob/knob on round rosette



Smartbloc Hero Smartbloc WC Smartbloc entry

DIN R SMB-RM16544-R SMB-RM16543-R SMB-RM165454-R PZ 20

DIN L SMB-RM16544-L SMB-RM16543-L SMB-RM165454-L PZ 20

incl. profile cylinder rosette



Knob/knob on square rosette



Smartbloc® Smartbloc® Smartbloc® Smartbloc® PU

DIN R SMB-QM16544-R SMB-QM16543-R SMB-QM165454-R PZ 20

DIN L SMB-QM16544-L SMB-QM16543-L SMB-QM165454-L PZ 20

incl. profile cylinder rosette

# Sticker user instructions for hotels and public buildings



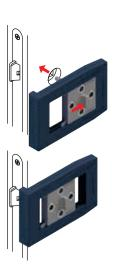
2 piece

**"pull"** SMB-PULL001 **"push"** SMB-PUSH001



## Self-aligning drilling template





## The assembly of smartbloc® products is very simple and in a very short time ...


#### smartbloc® drilling template

... much more important for the perfect functioning of all smartbloc® products are the precise drill holes in the door. All drill holes, both inside and outside, must be precisely positioned. We strongly recommend the use of the smartbloc® drilling template, which was developed precisely for this purpose and ensures the necessary precision when drilling.

Deviating drilling dimensions lead to restrictions in the function of smartbloc® products and to the exclusion of any warranty.

		PU
Drilling template with spring support	pcs. SMB-BOS	32


## Mortise locks without latch



without latch	Black satin	Titan satin	Stainless steel	PU
55/8 DIN R	ESS-RBS550051	ESS-TTS550051	ESS-RMS550051	10
55/8 DIN L	ESS-RBS550061	ESS-TTS550061	ESS-RMS550061	10



## Door hinges with matching surfaces



 Black satin
 Titan satin
 Stainless steel
 PU

 2-parts
 HTB-BS2000
 HTB-TT2000
 HTB-M2000
 14

 3-parts
 HTB-BS3000
 HTB-TT3000
 HTB-M3000
 14

### Presentation of the function



### Become a smartbloc $^{\! \rm e}$ premium sales partnern ...

#### smartbloc® sales promotion package

Various presentation and sales promotion elements are available to our sales partners at short notice and at any time. Information material on products and installation is available in printed and digital form.

Your sales representative will be happy to advise you.




## Presentation premium partner



smartbloc® Counter presenter smartbloc® Rollup smartbloc® Counter individual RU-SMB-0001 PT-SMB-0001

# Preview of smartbloc® 4.1 object signal between door leaf and rose





## Expected from 06/2024





Certified according to DIN EN 1906 category of use 4 Classification: 4 | 7 | - | 0 | 1 | 5 | 0 | B




## The KISS principle ...

describes the principle of how we at Qolibri® develop products and how we generally think and act as a company in all areas.

KISS "Keep it simple, Stupid!" is to be understood here as a term that gives the statement an exaggeratedly flippant but well-meaning meaning: "Don't be so stupid as to rack your brains when you can just do it!"

The basic statement describes our endeavour as a company not to take unnecessary detours but to take the direct and therefore the shortest way in all areas.



The KISS principle demands the shortest path between task and solution.

